

Logout

Deadline and Procedures

Payment Type

Payment

Concealed Identification Form

All Concealed ID Forms Upload Page

Descriptive Data

Descriptive Data (Cont)

Supplemental Data

Upload Attachments

Submit Summary

Key:



| Section | Incomplete |
 | Incomplete |

 | Incomplete |
 | Incomplete |

 | Incomplete |

 | Incomplete |

 | Incomplete |

 | Incomplete |

 | Incomplete |

 | Incomplete |

 | Incomplete |

 | Incomplete |

 | Incomplete |

 | Incomplete |

Submission

Awards Program Information

Organization: The American Institute of Architects

Application: AIA Justice Facilities Review 2012

Deadline and Procedures

* = Required Field

Justice Facilities Review 2012

The AIA Academy of Architecture for Justice is pleased to open the call for submissions for the 2012 Justice Facilities Review.

The Justice Facilities Review documents best practices in planning and design for Justice Architecture. Functionality and community impact, sustainability and economic feasibility, as well as aesthetic achievements are essential elements for identifying the success of these projects. Your submission should provide sufficient information to help the jurors understand the unique aspects of the project and the role that the architect and the team played in the development of the solution.

The JFR jury is comprised of three architects and three professionals from the fields of Courts, Detention/Corrections and Law Enforcement. How the building works is as important as how it appears. The process of design and how the client was engaged is of interest to the jurors.

This year we are adding a new category to the JFR entitled **Thought Leadership**. Through this category we hope to elicit submissions for strategic or system-wide master plans, research studies, prototype design proposals and any other efforts that our membership are engaged in that further the profession in developing the most effective and innovative approaches to justice practice. The graphic submission requirements do not directly apply to this category, so we ask that submitters provide a succinct summary of the project in no more than 1,000 words. Graphic diagrams or other supporting materials are encouraged but not required.

SUBMISSION REQUIREMENTS

Submission material shall maintain anonymity; your firm information will not be

visible to the jury members. Any firm identification on photos, drawings, diagrams or other information is cause for disqualification. However, information identifying the project location and submission title is acceptable and encouraged because it helps orient the jurors.

- Project data will be entered into required fields. Omission of relevant data with no explanation may lead to an entry's disqualification.
- Projects must be approved through 100% Design Development phase.
- For the Thought Leadership category, submissions should include the 1,000 word narrative at a minimum. Any graphic materials should be provided according to the guidelines noted below. Master plans and research should be completed and/or "published".
- Projects can be submitted as an unbuilt project based on the criteria noted above. This category includes projects for design competitions (including PPP submittals) as long as the level of development of the proposal meets the requirements stated herein. The submission requirements are the same as the built project, with presentation graphics, models and renderings used in lieu of photographs.
- Projects can be re-submitted as a built project once it is constructed.
- All items to be uploaded, must be <u>one PDF file smaller than 4 MB</u>.
 Renderings may be substituted for required photographs if the project is incomplete. Please include the following:
 - Exterior. 1) SingleBuilding Project. Minimum of three photographs/images that together show all principal sides of the building. 2) MultipleBuilding Project. Submit sufficient photographs to show the principal buildings.
 - o *Interior*. Minimum of three photographs.
 - o **Site** and **floor plans** may be combined where appropriate; please identify. Working drawings are not acceptable. Show all scales graphically. Please submit the following drawings and/or diagrams that clearly show the design solution:
 - o Floor Plans
 - o Site Plans (including surrounding context)
 - o Elevations
 - o Sections

NOTE: Please use your best judgment in providing sufficient graphic material to give the jury an understanding of your project. Floor plans and drawings and diagrams, must be clearly legible and of a quality that can be reproduced as a full page graphic in the publication. We ask that you submit color photographs and drawings for the jury's review. Submitted materials should illustrate the relationship and arrangement of major spaces such as lobby, courtrooms, holding areas, ancillary support spaces, public service areas, building circulation zones, building site and context, building exterior, building security features, as well as any notable features described in the narrative.

DEADLINES

Deadline: March 12, 2012 – 4:59:59 pm Eastern Time (strictly enforced)

Jury: Late April or Early May - TBD

Notification: Mid to Late May (All submitters and recipients)

Projects that credit any 2012 Justice Facilities Review jury member or his/her firm as architect, associate architect, consultant, or client are ineligible and will be disqualified if submitted.

Communication with jurors by the entrants is inappropriate and cause for disqualification. All architects of award-winning projects must verify that neither they, nor persons acting on their behalf, had any written or other communication with any juror regarding any submitted project from the time of submittal to completion of the jury process.

The following jury members for this year's award program include:

JURY

Lorenzo Lopez, AIA Chair, Nacht & Lewis Architects, Sacramento Jim Burack, Milliken, CO Andrea Cohen Gehring, FAIA, DLR Group, Santa Monica, CA Pam Harris, Rockville, MD Eric V. Peek, Assoc. AIA, Heery International, Inc., Atlanta Timothy Ryan, Miami Karen M. Sicner, AIA, KSGW Architects, LLC, Alpharetta, GA

EXHIBIT

You will be notified after the jury meeting whether your project has been selected for publication and exhibition. Details will be provided at that time.

Questions, please contact the AIA Honors and Awards Department at KCawards@aia.org.


Deadline and Procedures

*I have read and agree to the deadline and procedures

Save and Continue



Logout



Submission

Payment Type

Awards Program Information

Payment

Organization: The American Institute of Architects

Concealed Identification Application: AIA Justice Facilities Review 2012

* = Required Field

Form

Payment Type

All Concealed ID Forms Upload

Page

\$700.00

Descriptive Data

First Project

Descriptive Data

(Cont)

Additional \$650.00

Supplemental

Project(s)

\$400.00

Data

Small Firm Project

(5 or fewer employees)

Save and Continue

Attachments

Upload

Submit Summary

Key:







		Submit Logout
/	Deadline and Procedures	
/	Payment Type	Submission
	Payment	Awards Program Information
	Concealed Identification Form	Organization: The American Institute of Architects Application: AIA Justice Facilities Review 2012
	All Concealed ID	Payment information
	Forms Upload Page	
	Descriptive Data	Please proceed to enter credit card information in secure payment site.
	Descriptive Data (Cont)	* = Required Field
	Supplemental	IMPORTANT!
	Data Upload	This stage in the submission process is payment of the fee.
	Attachments	You can go back at any time to edit or update your submission through the deadline date,
	Submit Summary	but once credit card information is entered, the non-refundable entry fee will be immediately charged to your credit card after clicking Charge and Continue.
		Select a credit card type
	Key:	*Credit Card Type
_	= Section	Exactly as it appears on the credit card
-	Complete	*Name
X	= Section Incomplete	Billing address of credit card
		*Address
		*City
		*State
		Province (Outside US)
		*Zip / Postal Code

*Credit Card Number

*Credit Card Expiration	01	2011	•
*Contact Phone Number for this card			



Logout

/	Deadline and
	Procedures

Payment Type

Submission

Payment

Awards Program Information

Concealed Identification Form

Organization: The American Institute of Architects
Application: AIA Justice Facilities Review 2012

All Concealed IE Forms Upload Page

All Concealed ID Concealed Identification Form

Page Descriptive Data

* = Required Field

Descriptive Data

The accuracy of this form is of critical importance in providing information that the AIA will use in publicizing the winning projects. All credits on the award citations and in any press release will be based on this form. **Any errors or omissions will be the responsibility of the entrant.**

(Cont)

Supplemental Data

Upload Attachments

Submit Summary Full credit must be given. If more than one architect is credited for a single project, the order and credit in which names are listed on this form will be the official sequence. No changes will be permitted in the order nor will any deletions or additions be permitted once the submission has been received by the AIA. The forms will not be viewed by the jury until after all judgment has been made.

Key:

= Section Complete

| Section | Incomplete |
 | Incomplete |

 | Incomplete |
 | Incomplete |

 | Incomplete |

 | Incomplete |

 | Incomplete |

 | Incomplete |

 | Incomplete |

 | Incomplete |

 | Incomplete |

 | Incomplete |

 | Incomplete |

 | Incomplete |

If more space is required to list all contributing Firms and/or Associate Firms/Owners/etc...you may list these on a separate document to be included as the last page of the single PDF file uploaded in the next section (All Concealed ID Forms Upload) with your All Firms Signature Page, Copyright and Release Forms, and Intern Declaration. Please type in "See additional list" in the appropriate fields.

Please note that when crediting Award recipients in publications and citations, it is the policy of the American Institute of Architects to list only the Architecture Firms associated with the project, not individuals.

1	confirm to the accurac	of the	information	supplied for	the concealed	identification	forms
•	COMMITTI TO THE ACCURAC	y UI LIIC	minormation	supplied for	trie conceated	lucillillation	1011113

*I confirm \square

*Owner Phone

_		
Owner	Inform	ation:

*Project Owner	

*Owner Email				_ A	
	■			▶	
	Characters Remaining	90			
	Owner Email is limited to punctuation.	o 90 to	tal characters,	including s	paces and

Architect Identification

*Project Architect		
*Firm Name		
*Firm Address Line 1		
Firm Address Line 2		
*Firm Address City		
*Firm Address State	•	
Firm Province (Outside US)		
*Firm Address Zip Code		
*Firm Country	United States of America	—
*Firm Phone		
*Firm Email	1	Þ
	Characters Remaining Firm Email is limited to 90 total characters, punctuation.	including spaces and
Firm Size	▼	
AIA Chapter (if member)		
AIA Member Number		

It is the policy of the American Institute of Architects to promote and recognize high levels of collaboration between all members of the design team. Submittals are required to be made by Architects of a project, but the Submitting Architects must faithfully, completely and accurately list all other Architects, Interior Designers, Landscape Architects, Programmers, Planners and Engineers who were part of the project team. Submitting Architects are required to clearly describe their role, as well as the role of other Architects or Designers.

Please indicate any collaboration acknowledgements with explanation of participation here:



Characters Remaining	6000
•	dgements is limited to 6000 total characters, nctuation.
Save and 0	Continue



Logout

- Deadline and **Procedures**
- **Payment Type**
- **Payment**
- Concealed Identification Form

All Concealed ID Forms Upload **Page**

Descriptive Data

(Cont)

Supplemental Data

Upload **Attachments**

Submit Summary

Key:

= Section Complete

= Section Incomplete

Submission

Awards Program Information

Organization: The American Institute of Architects

AIA Justice Facilities Review 2012

Application:

All Concealed ID Forms Upload Page

* = Required Field

The All Firms Signature Page, Copyright and Release Forms, and Intern Declaration are Descriptive Data contained in a single PDF file below. They are to be completed and uploaded at the bottom of this page as a single PDF file.

> Should you make changes to these forms after initially uploading your single PDF file, you may upload the corrected file once you are certain it contains all of the completed and signed forms (All Firms Signature Page, Copyright and Release Forms, and Intern Declaration). Please note that the only file we will receive from this section will be the <u>last</u> file you upload.

Do not include any of these forms in the Image Upload section at the end of this submission.

Click here to print, complete, and sign all forms to be uploaded below.

*Upload

Please be patient once you click the submit button, files can take time to upload, actual time will depend on your connection speed and the size of the file. Once your file has uploaded, it will be processed for storage. During peak periods, this may take several minutes. During this time you will see a "processing" message.



Logout

/	Deadline and
	Procedures

Payment Type

Submission

Payment

Awards Program Information

Concealed Identification **Form**

Organization: The American Institute of Architects Application: AIA Justice Facilities Review 2012

All Concealed ID Descriptive Data

Forms Upload Page

Descriptive Data

* = Required Field *Project Name

Descriptive Data (Cont)

Supplemental

Data

Upload **Attachments**

Submit

Summary

*Type of Facility (select all Select between 1 and 7 items.

punctuation.

appropriate) (PC Users) To select more than one, hold the control button down while

Project Name is limited to 100 total characters, including spaces and

100

clicking on each item.

Characters Remaining

(Mac Users) To select more than one, hold the command button down

while clicking on each item.

Correctional Court Detention Juvenile Law Enforcement Multiuse

Key

= Section Complete

= Section Incomplete

If other type of facility, please enter here

Other Type of Facilty

Other

*Type of

Construction Select between 1 and 4 items.

(Select all (PC Users) To select more than one, hold the control button down while appropriate) clicking on each item.

> (Mac Users) To select more than one, hold the command button down while clicking on each item.


New Addition Renovation Other

If other type of construction, please enter here

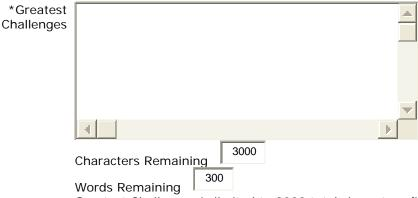
Other Type of Construction

Please answer the following questions.

Provide the jury with a narrative of the project program and how the design solution merits recognition. It is in the submitter's best interest to be as succinct as possible. Please limit your remarks to 300 words. This text will be used as the architect's statement and will appear in the exhibit catalog.




What were the three greatest challenges of this project? Please address the planning, programming and design innovation aspects of the project including community process, economic and programmatic challenges and operational functionality.



Greatest Challenges is limited to 3000 total characters (including spaces and punctuation) and 300 words.

What are the notable features of the solution? Were there innovative applications of new or existing technology? Special construction techniques and materials, sustainability approach, security, wayfinding, technology and accessibility or universal design should be noted.



Characters Remaining			3000	
Words Pemaining	300	,		

Notable Features is limited to 3000 total characters (including spaces and punctuation) and 300 words.

Thought Leadership Category:

This category is intended to elicit submissions for strategic or system-wide master plans, research studies, academic research, prototype design proposals and any other similar efforts that further the profession in developing the most effective and innovative approaches to justice practice. The graphic submission requirements do not directly apply to this category, so we ask that submitters provide a succinct summary of the project in no more than 1,000 words. Graphic diagrams or other supporting materials are encouraged but not required and will be able to be uploaded as one additional .PDF file under 4 MB separate from your submission packet.

Thought Leadership Category	
	▼ ▼
	Characters Remaining Words Remaining Thought Leadership Category is limited to 10000 total characters (including spaces and punctuation) and 1000 words.

Area Calculations (compute in accordance with AIA Document D-101, latest edition) *Site Area *Acres Building Area

Building Area	
Total Gross Square	e Feet (GSF if a multiuse project, this is the building total)
*GSF New	
*GSF Renovated	
*GSF Total	
Net Assignable Are	ea (NAA)
*NAA New	
*NAA Renovated	
*NAA Total	
Building Efficiency	Ratio (GSF/NAA)
*GSF/NAA New	
*GSF/NAA	

*GSF/NAA Total
For Multipurpose Projects Only
Gross Square Feet (GSF) for building function type 1 GSF Type 1
Gross Square Feet <i>(GSF)</i> for building function type 2 GSF Type 2
Gross Square Feet (GSF) for building function type 3 GSF Type 3
Net Assignable Area <i>(NAA)</i> Building function type 1 NAA Type 1
Net Assignable Area <i>(NAA)</i> Building function type 2 NAA Type 2
Net Assignable Area <i>(NAA)</i> Building function type 3 NAA Type 3
Building Efficiency Ratio <i>(GSF/NAA)</i> Building function type 1 GSF/NAA Type 1
Building Efficiency Ratio <i>(GSF/NAA)</i> Building function type 2 GSF/NAA Type 2
Building Efficiency Ratio (GSF/NAA) Building function type 3 GSF/NAA Type 3
Save and Continue

		Submit Log	gout
/	Deadline and Procedures		
/	Payment Type	Submission	
	Payment	Awards Program	Information
,	Concealed	Organization:	The American Institute of Architects
	Identification Form	Application:	AIA Justice Facilities Review 2012
	All Concealed ID	Descriptive Data	(Cont)
	Forms Upload Page		* = Required Field
/	Descriptive Data	Project Delivery	Гуре
	Descriptive Data (Cont)	3.	Select between 1 and 6 items. (PC Users) To select more than one, hold the control button down while
	Supplemental Data	mat apply)	clicking on each item. (Mac Users) To select more than one, hold the command button down while clicking on each item.
	Upload Attachments		Single Prime Contract Design-Build
	Submit Summary		Design-Bid-Build Multiple Prime Contract Construction Management Other
	Key:	If you chose Other	Project Delivery Type, please enter below
		Other Project	
	= Section Complete	Delivery Type	
X	= Section Incomplete	Costs	
		Please select wheth	ner the following costs are Actual or Estimated
		*Costs	
		*Site Development Costs	
		*Building Costs	
		Add site developme	ent and building costs
		*Total Construction Cost	

Do not include site costs

*Building cost/GSF	
Status of Project	
Example: 10/30/200	08
*Date	
Completed	Choose Yes or No
Year of Completion	
Under Construction	Choose Yes or No
Date of construction contract	
Construction Documents phase	Choose Yes or No
Estimated date of construction contract	
Estimated Date of Completion	
Facility type inform	mation: please fill in the applicable portions
Correction or Dete	
	cal beds unless in 'rated' capacity
Number of beds	Tated supporty
Type of Beds	
Number of Cells	
Master Plan Capacity	, ,
If a multi-use facility	y, use only the portion of the GSF dedicated to this function
GSF/Bed (sq. ft.)	
Building Cost/Inmate	
Building Cost/Cell	
If multiuse facility, k	building cost of this portion of the facility
Building Cost/ Portion	
Cost of this portion/	total building cost
Cost of this portion	
Of the building cost to:	(do not include site cost in this calculation) how much may be attributed
Housing	

Programs	
Services	
Other	
Court Facilities	
Service population:	
Number of Courts	
Type of Courtrooms	Select between 1 and 6 items. (PC Users) To select more than one, hold the control button down while clicking on each item. (Mac Users) To select more than one, hold the command button down while clicking on each item. Criminal/High Security Civil Domestic Juvenile Hearings Other
If you chose Other	Type of Courtroom, please list below
Other Courtroom Type	
If multiuse facility, I	building cost of this portion of the facility
Court Building Cost	
Cost of this portion/	total building cost
Court Cost of portion	
Law Enforcement	Facilities
Service Population	
Staff population	
Sworn	
Nonsworn	
If a multi-use facility	y, use only the portion of the GSF dedicated to this function
Sq. Ft/staff	
Special areas (list	area of each space as applicable):
Communications sq. ft.	
Firing Range sq. ft.	
Forensics Lab sq. ft.	
Photo Lab sq. ft.	

Other sq. ft.					
If multiuse facility, building cost of this portion of the facility					
Law Enforcement Building Cost					
Cost of this portion/total building cost					
Law Enforcement Cost of portion					
Save and Continue					

Logout

- Deadline and Procedures
- Payment Type
- / Payment
- Concealed Identification Form
- All Concealed ID Forms Upload Page
- Descriptive Data
- Descriptive Data (Cont)

Supplemental Data

Upload Attachments

Submit Summary

Key:

- = Section Complete
- X = Section Incomplete

Submission

Awards Program Information

Organization: The American Institute of Architects

Application: AIA Justice Facilities Review 2012

All Concealed ID Supplemental Data

* = Required Field

As part of improving the Justice Facilities Review, please take a moment to answer the following eight questions.

1. The following requested information will be used to develop a trends matrix. This is intended to be an information resource provided by the AAJ. Please select the appropriate features and provide additional descriptions where appropriate:

Correction or

Detention Select between 1 and 12 items.

Facilities (PC Users) To select more than one, hold the control button down while

clicking on each item.

(Mac Users) To select more than one, hold the command button down

while clicking on each item.

Maximum security	_
Medium security	_
Minimum security	
Multilevel security	
Direct supervision	
Indirect supervision	
Blended supervision	
ACA standards compliance	_
Video visitation	
Video arraignment	T

Correction or Detention Facilities Special Features

Special Features

Court Facilities

Select between 1 and 9 items.

(PC Users) To select more than one, hold the control button down while clicking on each item.

(Mac Users) To select more than one, hold the command button down while clicking on each item.

Percentage of courtrooms fully accessible Percentage of courtrooms fully adaptable Public information kiosk Natural light in courtrooms Special courtroom technology described below Other special features described below Special courtroom technology Special Courtroom Technology Other court facilities special features Other Special **Features** Law Enforcement Facilities Select between 1 and 4 items. (PC Users) To select more than one, hold the control button down while clicking on each item. (Mac Users) To select more than one, hold the command button down while clicking on each item. Community meeting room Firing range Emergency operations center Special features described below Law Enforcement **Special Features** All Facilities **LEED** Select between 1 and 6 items. (PC Users) To select more than one, hold the control button down while clicking on each item. (Mac Users) To select more than one, hold the command button down while clicking on each item. Certified Silver Gold Platinum LEED approval pending Designed to LEED but not submitted **Funding** Select between 1 and 6 items. (PC Users) To select more than one, hold the control button down while clicking on each item. (Mac Users) To select more than one, hold the command button down while clicking on each item. Public bond issue General funds Private financing Adequate financing Inadequate financing Other Other Funding Security

Select between 1 and 4 items.

clicking on each item.

(PC Users) To select more than one, hold the control button down while

Universal accessibility Ramps in courtrooms Lifts in courtrooms

(Mac Users) To select more than one, hold the command button down while clicking on each item. Antiterrorism features Blast-resistant features **CPTED** guidelines Special considerations (list below) Security Special Considerations Special technological features described Technology General Environment Select between 1 and 5 items. (PC Users) To select more than one, hold the control button down while clicking on each item. (Mac Users) To select more than one, hold the command button down while clicking on each item. Substantial use of natural light Building automation system Ergonomic focus Natural ventilation Other special environmental features Other special environmental features Special environmental features 2. Did the client place any new or special demands on the design team? Has this been an increasingly common request from your clients? New or special demands 3000 Characters Remaining 300 Words Remaining New or special demands is limited to 3000 total characters (including spaces and punctuation) and 300 words. 3. What new technologies or materials were incorporated into this project? Do you expect to use these materials and technologies in the future? New technologies or materials

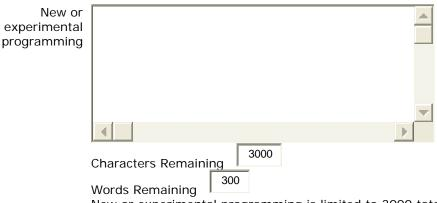
3000

Characters Remaining

Words Remaining


New technologies or materials is limited to 3000 total characters (including spaces and punctuation) and 300 words.

4. What new or experimental programming approaches were incorporated into this project? Has your firm been incorporating these changes more regularly?



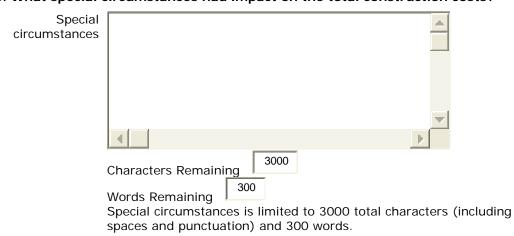
New or experimental programming is limited to 3000 total characters (including spaces and punctuation) and 300 words.

5. What new or experimental design approaches were incorporated into this project?



New or experimental design is limited to 3000 total characters (including spaces and punctuation) and 300 words.

6. What special circumstances had impact on the total construction costs?

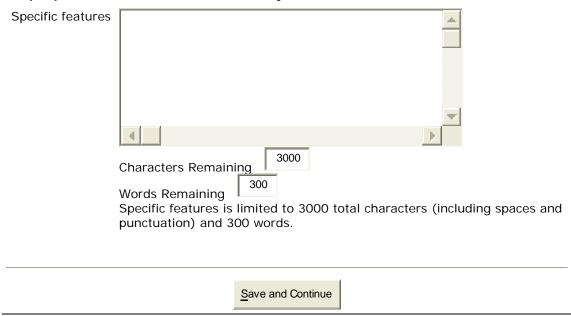


7. What are the top three sustainable design features incorporated into this project?

Top three design features		_
	1	▶ ▼
	Characters Remaining 3000	
	Words Remaining 300	

Top three design features is limited to 3000 total characters (including spaces and punctuation) and 300 words.

8. Identify specific features that make the project exemplary in providing access for people with disabilities. Please limit your statement to 100 words.





Logout

- Deadline and Procedures
- Payment Type
- Payment
- ✓ Concealed I dentification Form
- All Concealed ID Forms Upload Page
- Descriptive Data
- Descriptive Data (Cont)
- Supplemental Data
- Upload Attachments

Submit Summary

Key:

- = Section Complete
- | Section | Incomplete |
 | Incomplete |

 | Incomplete |
 | Incomplete |

 | Incomplete |

 | Incomplete |

 | Incomplete |

 | Incomplete |

 | Incomplete |

 | Incomplete |

 | Incomplete |

 | Incomplete |

 | Incomplete |

 | Incomplete |

Upload Attachments

File Restrictions

- You may upload the following file type(s): Adobe Acrobat (.pdf)
- 2. Files must be smaller than 4MB in size.
- * Please note, when uploading image files for viewing on the web they must be saved in RGB color format. CMYK and other formats will not render in web browsers.

File Uploading

- All images submitted must be low-resolution and clearly labeled and/or captioned.
- You are responsible for checking that the file you upload opens and can be viewed as you intended.
- Your submission must include the required items as one .PDF file smaller than 4 MB.
- Upon the jury's final selection you will be contacted to provide high-resolution images. Without these your project will not receive proper recognition. Winning submissions become the property of the AIA Library and Archives and will be used in an exhibit for the AIA National Convention.

It is your responsibility to make sure the architect's name is not revealed on any of the images, plans, narrative, or supplemental materials.

Failure to do so will automatically disqualify the entry.

PHOTOGRAPHS

Renderings may be substituted for required photographs if the project is incomplete. Please submit the following:

- *Exterior*. 1) Single Building Project. Submit a minimum of three images/photographs that together show all principal sides of the building. 2) Multiple Building Project. Submit sufficient images/photographs to show the principal buildings.
- Interior. Submit a minimum of three images/photographs.

NOTE: Please use your best judgment in providing sufficient graphic material to give the jury an understanding of your project. We ask that you submit color images/photographs

and drawings for the jury's review.

DRAWINGS AND DIAGRAMS

Site and floor plans may be combined where appropriate; please identify. Working drawings are not acceptable. Show all scales graphically. Please submit the following drawings and/or diagrams that clearly show the design solution:

- Floor Plans
- Site Plans
- Elevations
- Sections

Thought Leadership:

Submissions electing to be considered for emphasis on Thought Leadership may upload one .PDF file smaller than 4 MB in addition to your submission packet.

Upload Instructions

- 1. Click the "Browse" ("Choose File" for Mac) button below to select your single PDF file to be uploaded
- 2. Click the "Upload Files" button
- 3. To view your file, click the file name under the "Attachment" header.

Attachment	Attachment Description		
Click the "Upload Files" button below to begin	n uploading your files to the server.		
Upload Files			

Current Attachments

Below are the attachments for this submission. You may edit the description or remove the attachment using the appropriate link in either option column. To view the attachment, click the attachment file name in the "Attachment" column.

Edit	Attachment	File Size	File Type	Date Created	Remove