

Submit Logout

Deadline and Procedures

Submission

Payment Type

Awards Program Information Organization: The American Institute of Architects

Payment

Concealed Identification Form

All Concealed ID Forms Upload Page

Descriptive Data

Descriptive Data (Cont)

Supplemental Data

Upload Attachments

Submit Summary

Key:



Section
Incomplete

Application: AIA Justice Facilities Review 2013

Deadline and Procedures

* = Required Field

Justice Facilities Review 2013

The AIA Academy of Architecture for Justice is pleased to open the call for submissions for the 2013 Justice Facilities Review.

The Justice Facilities Review documents best practices in planning and design for Justice Architecture. Functionality and community impact, sustainability and economic feasibility, as well as aesthetic achievements are essential elements for identifying the success of these projects. Your submission should provide sufficient information to help the jurors understand the unique aspects of the project and the role that the architect and the team played in the development of the solution.

The JFR jury is comprised of three architects and three professionals from the fields of Courts, Detention/Corrections and Law Enforcement. How the building works is as important as how it appears. The process of design and how the client was engaged is of interest to the jurors.

A unique category to the JFR is entitled **Thought Leadership**. Through this category we hope to elicit submissions for strategic or system-wide master plans, research studies, prototype design proposals and any other efforts that our membership are engaged in that further the profession in developing the most effective and innovative approaches to justice practice. While the graphic submission requirements do not directly apply to this category, we ask that submitters provide a succinct summary of the project in no more than 1,000 words. Graphic diagrams or other supporting materials are encouraged to assist the jury panel in quickly understanding the project.

SUBMISSION REQUIREMENTS

Submission material shall maintain anonymity; your firm information will not be

visible to the jury members. Any firm identification on photos, drawings, diagrams or other information is cause for disqualification. However, information identifying the project location and submission title is acceptable and encouraged because it helps orient the jurors.

- Project data will be entered into required fields. Omission of relevant data with no explanation may lead to an entry's disqualification.
- Projects must be approved through 100% Design Development phase.
- For the Thought Leadership category, submissions should include the 1,000 word narrative at a minimum. Graphic materials should be provided according to the guidelines noted below. Master plans and research should be completed and/or "published".
- Projects can be submitted as an unbuilt project based on the criteria noted above. This category includes projects for design competitions (including PPP submittals) as long as the level of development of the proposal meets the requirements stated herein. The submission requirements are the same as the built project, with presentation graphics, models and renderings used in lieu of photographs.
- A project can be re-submitted as a built project once it is constructed.
- All items to be uploaded, must be <u>one PDF file smaller than 4 MB</u>. Renderings may be substituted for required photographs if the project is incomplete. Please include the following:
 - *Exterior.* 1) SingleBuilding Project. Minimum of three photographs/images that together show all principal sides of the building. 2) MultipleBuilding Project. Submit sufficient photographs to show the principal buildings.
 - *Interior.* Minimum of three photographs.
 - **Site** and **floor plans** may be combined where appropriate; please identify. Working drawings are not acceptable. Show all scales graphically. Please submit the following drawings and/or diagrams that clearly show the design solution:
 - o Floor Plans
 - Site Plans (including surrounding context)
 - \circ Elevations
 - Sections

NOTE: Please use your best judgment in providing sufficient graphic material to give the jury an understanding of your project. Floor plans and drawings and diagrams, must be clearly legible and of a quality that can be reproduced as a full page graphic in the publication. We ask that you submit color photographs and drawings for the jury's review. Submitted materials should illustrate the relationship and arrangement of major spaces such as lobby, courtrooms, holding areas, ancillary support spaces, public service areas, building circulation zones, building site and context, building exterior, building security features, as well as any notable features described in the narrative.

DEADLINES

Deadline: February 4th, 2013 – 4:59:59 pm Eastern Time (strictly enforced)

Notification: May (All submitters and recipients)

Projects that credit any 2013 Justice Facilities Review jury member or his/her firm as architect, associate architect, consultant, or client are ineligible and will be disqualified if submitted.

Communication with jurors by the entrants is inappropriate and cause for disqualification. All architects of award-winning projects must verify that neither they, nor persons acting on their behalf, had any written or other communication with any juror regarding any submitted project from the time of submittal to completion of the jury process.

The following jury members for this year's award program include:

<u>JURY</u>

Jay Farbstein, FAIA, Chair, JFA, Pacific Palisades, California

Earl Cook, Alexandria Police, Washington, DC

Duane B. Delaney, District of Columbia Court System, Washington, DC

Tom Donaghy, AIA, Kishimoto.Gordon. Dalaya, Phoenix

Tom Faust, District of Columbia Department of Corrections, Washington, DC

Maynard Feist, AIA, Lionakis, Sacramento

Jim McClaren, AIA, McClaren, Wilson, Lawrie, Phoenix

EXHIBIT

You will be notified after the jury meeting whether your project has been selected for publication and exhibition. Details will be provided at that time.

Questions, please contact the AIA Honors and Awards Department at KCawards@aia.org.

Deadline and Procedures

*I have read and agree to the deadline and procedures $\hfill \square$

Save and Continue



Submit Logout

Deadline and Procedures Submission		
Payment Type	Awards Program Infor	mation
Payment	Organization:	The American Institute of Architects
Concealed Identification	Application:	AIA Justice Facilities Review 2013
Form	Payment Type	
All Concealed ID Forms Upload		* = Required Field
Page Descriptive Data	C First Project	\$700.00
Descriptive Data (Cont)	Additional Project(s)	\$650.00
Supplemental Data	Small Firm Project (5 or fewer employees)	\$400.00
Upload Attachments		
Submit Summary		Save and Continue

Key:



X = Section Incomplete



1	Deadline and Procedures	Submission		
1	Payment Type	Awards Program Information		
X	Payment	Organization: The American Institute of Architects		
	Concealed Identification	Application: AIA Justice Facilities Review 2013		
	Form	Payment information		
	All Concealed ID Forms Upload Page	Please proceed to enter credit card information in secure payment site.		
	Descriptive Data	* = Required Field		
	IMPORTANT!			
	Supplemental Data	This stage in the submission process is payment of the fee.		
	Upload Attachments	You can go back at any time to edit or update your submission through the deadline date, but once credit card information is entered, the non-refundable entry fee will be immediately charged to your credit card after clicking Charge and Continue.		
	Submit Summary	Select a credit card type		
		*Credit Card Type		
	Key:	Exactly as it appears on the credit card		
✓	= Section Complete	*Name		
X	= Section	Billing address of credit card		
	Incomplete	*Address		
		*City		
		*State		
		Province (Outside US)		
		*Zip / Postal Code		
		*Credit Card Number		

*Credit Card Expiration	01	-	2013	-
*Contact Phone Number for this card				



Submit

Logout

-	Deadline and Procedures	Submission
1	Payment Type	Awards Program Information
1	Payment	Organization: The American Institute of Architects
•	Concealed Identification	Application: AIA Justice Facilities Review 2013
	Form	Concealed Identification Form
	All Concealed ID Forms Upload	* = Required Field
	Page	The accuracy of this form is of critical importance in providing information that the AIA will use in publicizing the winning projects. All credits on the award citations and in any press
	Descriptive Data	release will be based on this form. Any errors or omissions will be the responsibility of
	Descriptive Data	the entrant.
	(Cont)	Full credit must be given. If more than one architect is credited for a single project, the
	Supplemental Data	order and credit in which names are listed on this form will be the official sequence. No changes will be permitted in the order nor will any deletions or additions be permitted once
	Upload Attachments	the submission has been received by the AIA. The forms will not be viewed by the jury until after all judgment has been made.
	Submit Summary Key:	If more space is required to list all contributing Firms and/or Associate Firms/Owners/etcyou may list these on a separate document to be included as the last page of the single PDF file uploaded in the next section (All Concealed ID Forms Upload) with your All Firms Signature Page, Copyright and Release Forms, and Intern Declaration. Please type in "See additional list" in the appropriate fields.
1	= Section Complete	Please note that when crediting Award recipients in publications and citations, it is the policy of the American Institute of Architects to list only the Architecture Firms
X	= Section Incomplete	associated with the project, not individuals.
		I confirm to the accuracy of the information supplied for the concealed identification forms.
		*I confirm
		Owner Information:
		*Project Owner
		*Owner Phone
		*Owner Email



Characters Remaining Owner Email is limited to 90 total characters, including spaces and punctuation.

Architect Identificat	tion
*Project Architect	
*Firm Name	
*Firm Address Line 1	
Firm Address Line 2	
*Firm Address City	
*Firm Address State	-
Firm Province (Outside US)	
*Firm Address Zip Code	
*Firm Country	United States of America
*Firm Phone	
*Firm Email	
	Characters Remaining 90 Firm Email is limited to 90 total characters, including spaces and punctuation.
Firm Size	•
AIA Chapter (if member)	
AIA Member Number	

It is the policy of the American Institute of Architects to promote and recognize high levels of collaboration between all members of the design team. Submittals are required to be made by Architects of a project, but the Submitting Architects must faithfully, completely and accurately list all other Architects, Interior Designers, Landscape Architects, Programmers, Planners and Engineers who were part of the project team. Submitting Architects are required to clearly describe their role, as well as the role of other Architects or Designers.

Please indicate any collaboration acknowledgements with explanation of participation here:

Collaboration Acknowledgements	

6000 Characters Remaining

Collaboration Acknowledgements is limited to 6000 total characters,

including spaces and punctuation.

Save and Continue



1	Deadline and Procedures	Submission		
1	Payment Type	Awards Program Information		
1	Payment	Organization: The American Institute of Architects		
1	Concealed Identification Form	AIA Justice Facilities Review 2013 Application:		
	All Concealed ID	All Concealed ID Forms Upload Page		
	Forms Upload Page	* = Required Field		
The All Firms Signature Page, Copyright ar		The All Firms Signature Page, Copyright and Release Forms, and Intern Declaration are contained in <u>a single</u> PDF file below. They are to be completed and uploaded at the bottom		
	Descriptive Data (Cont)	of this page as <u>a single</u> PDF file. Should you make changes to these forms after initially uploading your single PDF file, you may upload the corrected file once you are certain it contains all of the completed and signed forms (All Firms Signature Page, Copyright and Release Forms, and Intern Declaration). Please note that the only file we will receive from this section will be the <u>last</u> file you upload. Do <u>not</u> include any of these forms in the Image Upload section at the end of this submission.		
	Supplemental Data			
	Upload Attachments			
	Submit Summary			
		Click here to print, complete, and sign all forms to be uploaded below.		
	Key:	*Upload		
\	= Section Complete			
×	= Section Incomplete	Please be patient once you click the submit button, files can take time to upload, actual time will depend on your connection speed and the size of the file. Once your file has uploaded, it will be processed for storage. During peak periods, this may take several minutes. During this time you will see a "processing" message.		



1	Deadline and Procedures	Submission	
1	Payment Type	Awards Program	Information
1	Payment	Organization:	The American Institute of Architects
1	Concealed Identification	Application:	AIA Justice Facilities Review 2013
	Form	Descriptive Data	
1	All Concealed ID Forms Upload Page	*Project Name	* = Required Field
	Descriptive Data		
	Descriptive Data (Cont)		
	Supplemental Data		Characters Remaining Project Name is limited to 100 total characters, including spaces and punctuation.
	Upload Attachments	*Type of Facility	
	Submit Summary		Select between 1 and 7 items. (PC Users) To select more than one, hold the control button down while clicking on each item. (Mac Users) To select more than one, hold the command button down while clicking on each item.
	Key:		Correctional Court
1	= Section Complete		Detention Juvenile
X	= Section Incomplete		Law Enforcement Multiuse Thought Leadership Other
		If other type of fac	cility, please enter here
		Other Type of Facilty	
		(Select all	Select between 1 and 4 items. (PC Users) To select more than one, hold the control button down while clicking on each item. (Mac Users) To select more than one, hold the command button down while clicking on each item.



If other type of construction, please enter here

Other Type of	
Construction	

Please answer the following questions.

Provide the jury with a narrative of the project program and how the design solution merits recognition. It is in the submitter's best interest to be as succinct as possible. Please limit your remarks to 300 words. This text will be used as the architect's statement and will appear in the exhibit catalog.

*Narrative of the Project Program	
	3000
	Characters Remaining
	Words Remaining 300
	Narrative of the Project Program is limited to 3000 total characters (including spaces and punctuation) and 300 words.

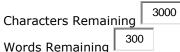
What were the three greatest challenges of this project? Please address the planning, programming and design innovation aspects of the project including community process, economic and programmatic challenges and operational functionality.

*Greatest Challenges		
	<u>۲</u>	-
	Characters Remaining 3000 Words Remaining 300	
	Createst Challenges is limited to 2000 total share store	. /

Greatest Challenges is limited to 3000 total characters (including spaces and punctuation) and 300 words.

What are the notable features of the solution? Were there innovative applications of new or existing technology? Special construction techniques and materials, sustainability approach, security, wayfinding, technology and accessibility or universal design should be noted.

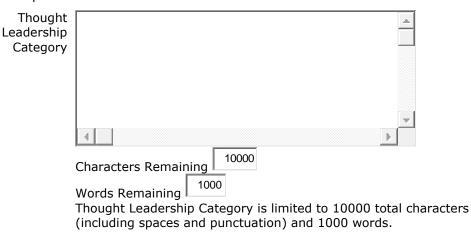
*Notable Features	
reatures	
	-
	<u>۲</u>



Notable Features is limited to 3000 total characters (including spaces and punctuation) and 300 words.

Thought Leadership Category:

This category is intended to elicit submissions for strategic or system-wide master plans, research studies, academic research, prototype design proposals and any other similar efforts that further the profession in developing the most effective and innovative approaches to justice practice. While the graphic submission requirements do not directly apply to this category, so we ask that submitters provide a succinct summary of the project in no more than 1,000 words. Graphic diagrams or other supporting materials are encouraged to assist the jury panel in quickly understanding the project. Graphic diagrams will be able to be uploaded as one additional .PDF file under 4 MB separate from your submission packet.



Area Calculations (compute in accordance with AIA Document D-101, latest edition)

*Site Area	
*Acres	

Building Area

Total Gross Square Feet (GSF-- if a multiuse project, this is the building total)

*GSF New
*GSF Renovated
*GSF Total
Net Assignable Area (NAA)
*NAA New
*NAA Renovated
*NAA Total
Building Efficiency Ratio (GSF/NAA)
*GSF/NAA New
*GSF/NAA

Renovated 1

For Multipurpose Projects Only

Gross Square Feet (GSF) for building function type 1
GSF Type 1
Gross Square Feet (GSF) for building function type 2
GSF Type 2
Gross Square Feet (GSF) for building function type 3
GSF Type 3
Net Assignable Area (NAA) Building function type 1
NAA Type 1
Net Assignable Area (NAA) Building function type 2
NAA Type 2
Net Assignable Area (NAA) Building function type 3
NAA Type 3
Building Efficiency Ratio (GSF/NAA) Building function type 1
GSF/NAA Type 1
Building Efficiency Ratio (GSF/NAA) Building function type 2
GSF/NAA Type 2
Building Efficiency Ratio (GSF/NAA) Building function type 3
GSF/NAA Type 3

Save and Continue



1	Deadline and Procedures	Submission	
1	Payment Type	Awards Program I	nformation
1	Payment	Organization:	The American Institute of Architects
1	Concealed Identification		AIA Justice Facilities Review 2013
	Form	Descriptive Data (Cont)	
1	All Concealed ID Forms Upload Page	Project Delivery T	* = Required Field ype
1	Descriptive Data	*Project Delivery Type (check all	Select between 1 and 6 items.
	Descriptive Data (Cont)	that apply)	(PC Users) To select more than one, hold the control button down while clicking on each item. (Mac Users) To select more than one, hold the command button down
	Supplemental Data		while clicking on each item. Single Prime Contract
	Upload Attachments		Design-Build Design-Bid-Build Multiple Prime Contract
	Submit Summary		Construction Management Other
		If you chose Other P	Project Delivery Type, please enter below
	Кеу:	Other Project Delivery Type	
-	= Section Complete	Costs	
X	= Section Incomplete	Please select whethe	er the following costs are Actual or Estimated
		*Costs	
		*Site Development Costs	
		*Building Costs	
		Add site developmen	nt and building costs
		*Total Construction Cost	
		Do not include site o	costs

*Building cost/GSF	Γ
"Building Cost/GSF	

Status of Project

Example: 10/30/200)8
*Date	
Completed	Choose Yes or No 💌
Year of Completion	
Under Construction	Choose Yes or No 💌
Date of construction contract	
Construction Documents phase	Choose Yes or No 🔻
Estimated date of construction contract	
Estimated Date of Completion	

Facility type information: please fill in the applicable portions

Correction or Detention Facilities

Do not include medical beds unless in 'rated' capacity

Number of beds	
Type of Beds	
Number of Cells	

Master Plan Capacity

If a multi-use facility, use only the portion of the GSF dedicated to this function

GSF/Bed (sq. ft.)	
Building Cost/Inmate	
Building Cost/Cell	

If multiuse facility, building cost of this portion of the facility

Building Cost/	
Portion	

Cost of this portion/total building cost

Cost of this portion

Of the building cost (do not include site cost in this calculation) how much may be attributed to:

Programs	
Services	
Other	
Court Facilities	
Service	
population: Number of Courts	
Number of Courts	
Type of Courtrooms	Select between 1 and 6 items. (PC Users) To select more than one, hold the control button down while clicking on each item. (Mac Users) To select more than one, hold the command button down while clicking on each item. Criminal/High Security Civil Domestic Juvenile Hearings Other
If you chose Other	Type of Courtroom, please list below
Other Courtroom Type	
If multiuse facility,	building cost of this portion of the facility
Court Building Cost	
Cost of this portion/	'total building cost
Court Cost of portion	
Law Enforcement	Facilities
Service Population	
Staff population	
Sworn	
Non-sworn	
If a multi-use facilit	y, use only the portion of the GSF dedicated to this function
Sq. Ft/staff	
Special areas (list	area of each space as applicable):
Communications sq. ft.	
Firing Range sq. ft.	
Forensics Lab sq. ft.	
Photo Lab sq. ft.	

Other sq. ft.	
If multiuse facility, building cost of this portion of the facility	
Law Enforcement Building Cost	
Cost of this portion/total building cost	
Law Enforcement Cost of portion	
	_
Save and Continue	



1	Deadline and Procedures	Submission		
1	Payment Type	Awards Program Information		
1	Payment	Organization: The American Institute of Architects		
1	Concealed Identification	Application: AIA Justice Facilities Review 2013		
	Form	Supplemental Data		
1	All Concealed ID Forms Upload	* = Required Field		
	Page	As part of improving the Justice Facilities Review, please take a moment to answer the following eight questions.		
1	Descriptive Data	the following eight questions.		
1	Descriptive Data (Cont)	1. The following requested information will be used to develop a trends matrix. This is intended to be an information resource provided by the AAJ. Please select the appropriate features and provide additional descriptions where appropriate:		
	Supplemental Data	Correction or Detention Select between 1 and 12 items.		
	Upload Attachments	Facilities (PC Users) To select more than one, hold the control button down while clicking on each item.		
	Submit Summary	(Mac Users) To select more than one, hold the command button down while clicking on each item.		
	Key:	Maximum security Medium security Minimum security Multilevel security Direct supervision		
1	= Section Complete	Indirect supervision Blended supervision		
X	= Section Incomplete	ACA standards compliance Video visitation Video arraignment		
		Correction or Detention Facilities Special Features		
		Special Features		
		Court Facilities Select between 1 and 9 items. (PC Users) To select more than one, hold the control button down while clicking on each item. (Mac Users) To select more than one, hold the command button down while clicking on each item.		

Universal accessibility	
Ramps in courtrooms	
Lifts in courtrooms	
Percentage of courtrooms fully accessible	
Percentage of courtrooms fully adaptable	
Public information kiosk	
Natural light in courtrooms	
Special courtroom technology described below	
Other special features described below	

Special courtroom technology

Special	
Courtroom	
Technology	2

Other court facilities special features

Other Special	
Features	

Law Enforcement

Facilities Select between 1 and 4 items.

(PC Users) To select more than one, hold the control button down while clicking on each item.

(Mac Users) To select more than one, hold the command button down while clicking on each item.

Community meeting room Firing range Emergency operations center Special features described below

Law Enforcement Special Features

All Facilities

LEED

Select between 1 and 6 items.

(PC Users) To select more than one, hold the control button down while clicking on each item.

(Mac Users) To select more than one, hold the command button down while clicking on each item.

Certified Silver Gold Platinum LEED approval pending Designed to LEED but not submitted

Funding

Select between 1 and 6 items.

(PC Users) To select more than one, hold the control button down while clicking on each item.

(Mac Users) To select more than one, hold the command button down while clicking on each item.

Public bond issue General funds Private financing Adequate financing Inadequate financing Other

Other Funding

Security

Select between 1 and 4 items.

(PC Users) To select more than one, hold the control button down while clicking on each item.

(Mac Users) To select more than one,	hold the command button
while clicking on each item.	
Antiterrorism features	
Blast-resistant features	
CPTED guidelines	
Special considerations (list below)	

Security Special Considerations

Special technological features described

General	

Environment Select between 1 and 5 items.

(PC Users) To select more than one, hold the control button down while clicking on each item.

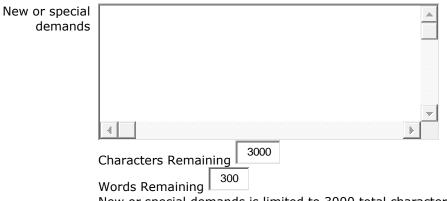
(Mac Users) To select more than one, hold the command button down while clicking on each item.

Substantial use of natural light Building automation system Ergonomic focus Natural ventilation Other special environmental features

Other special environmental features

Special
environmental
features

2. Did the client place any new or special demands on the design team? Has this been an increasingly common request from your clients?



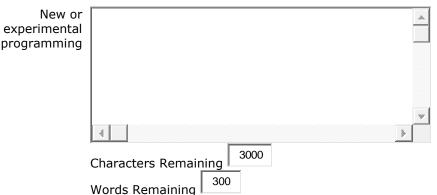
New or special demands is limited to 3000 total characters (including spaces and punctuation) and 300 words.

3. What new technologies or materials were incorporated into this project? Do you expect to use these materials and technologies in the future?

New technologies or materials		
		Ţ
	<u>۲</u>	
	Characters Remaining 3000 Words Remaining 300	

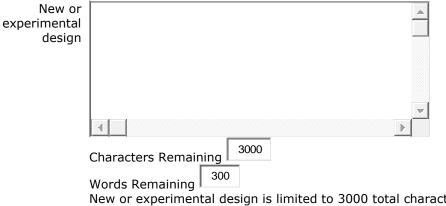
New technologies or materials is limited to 3000 total characters (including spaces and punctuation) and 300 words.

4. What new or experimental programming approaches were incorporated into this project? Has your firm been incorporating these changes more regularly?



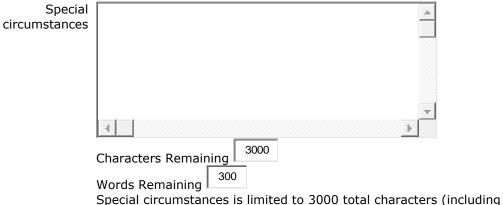
New or experimental programming is limited to 3000 total characters (including spaces and punctuation) and 300 words.

5. What new or experimental design approaches were incorporated into this project?



New or experimental design is limited to 3000 total characters (including spaces and punctuation) and 300 words.

6. What special circumstances had impact on the total construction costs?



spaces and punctuation) and 300 words.

7. What are the top three sustainable design features incorporated into this project?

Top three design features	
	▼
	Characters Remaining 3000 Words Remaining 300
	Top three design features is limited to 3000 total characters (including spaces and punctuation) and 300 words.

8. Identify specific features that make the project exemplary in providing access for people with disabilities. Please limit your statement to 100 words.

Characters Remaining 3000 Words Remaining 300 Specific features is limited to 3000 total characters (including spaces and punctuation) and 300 words.
Save and Continue



Submit Logout

Upload Attachments

Payment Type File Restrictions

Payment

Concealed Identification Form

Deadline and

Procedures

- All Concealed ID Forms Upload Page
- / Descriptive Data
- / Descriptive Data (Cont)
- Supplemental Data
- / Upload Attachments
 - Submit Summary

Key:



- You may upload the following file type(s): Adobe Acrobat (.pdf)
- 2. Files must be smaller than 4MB in size.
- * Please note, when uploading image files for viewing on the web they must be saved in RGB color format. CMYK and other formats will not render in web browsers.

File Uploading

• You are responsible for checking that the file you upload opens and can be viewed as intended.

• Your submission must include the required items as one .PDF file smaller than 4 MB.

Upon the jury's final selection you will be contacted to provide high-resolution images.
 Without these your project will not receive proper recognition. Winning submissions become the property of the AIA Library and Archives.

• Do not include any of your Concealed ID information or forms in this section - doing so will disqualify your submission.

• Do not use your name or your firm name in the file nomenclature – doing so will disqualify your submission.

• Do not reveal the architect's name on any of the images, plans, or narratives – doing so will disqualify your submission.

PHOTOGRAPHS

Renderings may be substituted for required photographs if the project is incomplete. Please submit the following:

• **Exterior.** 1) Single Building Project. Submit a minimum of three images/photographs that together show all principal sides of the building. 2) Multiple Building Project. Submit sufficient images/photographs to show the principal buildings.

• Interior. Submit a minimum of three images/photographs.

NOTE: Please use your best judgment in providing sufficient graphic material to give the jury an understanding of your project. We ask that you submit color images/photographs

and drawings for the jury's review.

DRAWINGS AND DIAGRAMS

Site and floor plans may be combined where appropriate; please identify. Working drawings are not acceptable. Show all scales graphically. Please submit the following drawings and/or diagrams that clearly show the design solution:

- Floor Plans
- Site Plans
- Elevations
- Sections

Thought Leadership:

Submissions electing to be considered for emphasis on Thought Leadership may upload **one** .PDF file smaller than 4 MB in addition to your submission packet.

Upload Instructions

1. Click the "Browse" ("Choose File" for Mac) button below to select your single PDF file to be uploaded

2. Click the "Upload Files" button

3. To view your file, click the file name under the "Attachment" header.

Attachment

Click the "Upload Files" button below to begin uploading your files to the server.

Upload File<u>s</u>

Current Attachments

Below are the attachments for this submission. You may edit the description or remove the attachment using the appropriate link in either option column. To view the attachment, click the attachment file name in the "Attachment" column.

Edit	Attachment	File Size	File Type	Date Created	Remove
No records to	display.				